



THE AURELIA COLLECTION

AT HOLMHURST GARDENS

A PLACE TO MAKE FOREVER MEMORIES

Welcome to Holmhurst Gardens, a unique collection of high specification and energy efficient Shared Ownership homes carefully curated with sustainability and community in mind.

The Aurelia Collection comprises of 20 light, bright and spacious two, three and four bedroom homes nestled within vast green open spaces and offering its residents private outdoor space and parking to every home.

1













Specification

KITCHEN

- Contemporary Paula Rosa Fjord colour kitchen units with a white glass splash back
- LED strip lighting underside of wall units
- Amtico Spacia mulled oak wood effect flooring
- Integrated appliances including:
 - Single oven to 2 and 3 bedroom houses
 - Double oven to 4 bedroom houses only
 - Ceramic hob with touch control
- Integrated cooker hood
- Fridge/freezer
- A-rated dishwasher
- Washing machine

BATHROOM / ENSUITE

- Duravit Durastyle wash basin, mixer tap and back-to-wall WC
- Forum ceramic floor tiles in Amstel beige
- Pietra stone wall tiles in matt beige
- Straight Chrome Reina Capo Electric radiator
- Fitted mirror included and is subject to window location
- Contemporary Kaldewei Cayono enamelled steel bath with bath screen
- Bath/shower mixer tap
- Ground floor WC
- Shaver sockets included

BEDROOM/S

- Built-in wardrobe to main bedroom
- Wool mix carpet in steel colour

GENERAL, SECURITY & PEACE OF MIND

- Allocated parking
- Garden with shed included†
- Predicted energy assessment (PEA) rating is B
- White paint throughout
- Amtico Spacia mulled oak wood effect flooring to hallway
- Smoke/heat detectors
- LABC warranty

ELECTRICAL

- LED downlights to kitchen/dining, hallway, bathroom and ensuite**
- Pendant light to living area and bedroom(s)
- White sockets throughout
- TV/Satellite (pre-wired for Sky+Q), phone and data points to living room, master bedroom and bedroom 2
- Electric Vehicle Charging Point (EVCP)††

HEATING

- Air Source Heat Pumps (ASHP) to all houses***
- Gas free homes that will produce less C02 emissions and carbon reduction†††
- HIVE Active Heating thermostat with dual channel receiver

*** Locations of ASHP are restricted as there is a maximum distance allowed between the cylinder and the pump located in the garden.


†Please be aware that if you have a structural retaining wall in your garden, large trees or shrubs planted too close could cause damage to their integrity and should be avoided.

 $\dagger\dagger$ The EVCP will either be on a pole or pole mounted depending on the location of your property and allocated bays.

††† Part L Building Regulations means new homes will produce approximately 31% less CO2 emissions on the current SAP model. As the development is also 'gas free' the carbon reduction is significantly higher than 31%.

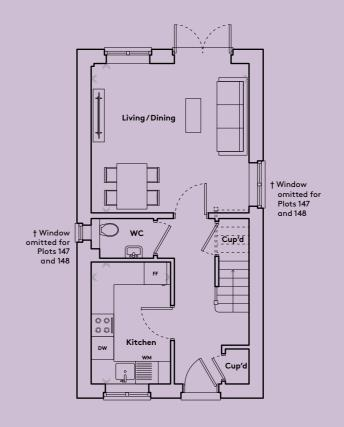
^{*}Subject to change

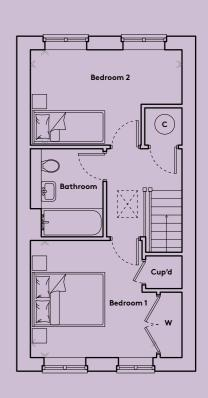
^{**} En suite to selected plots only, refer to floor plans for more information



Becket TWO BEDROOM

PLOTS 147, 148, 149





GROUND FLOOR

FIRST FLOOR

GROSS INTERNAL AREA	70 5 ca m	750 ca f+
Bedroom 2	4.16m x 2.62m	13'8" x 8'7"
Bedroom 1	3.47m x 3.24m	11'5" x 10'8"
Living/Dining	4.16m x 3.93m	13'8" x 12'11"
Kitchen	2.10m x 3.24m	6'11" x 10'8"

FF | Fridge Freezer WM | Washing Machine DW | Dishwaher C | Cylinder W | Wardrobe Cup'd | Cupboard WC | Water Closet

† Window omitted for Plots 147 and 148. Floorplans are not to scale and are indicative only. Location of windows, doors, bathroom fittings, kitchen units and appliances may differ. Dimensions given are approximate and should not be used to order carpets or furniture.

Wardrobe locations and sizes may differ.



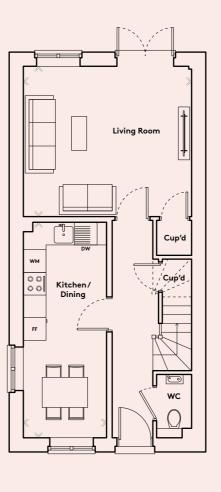
Cuthbert TWO BEDROOM

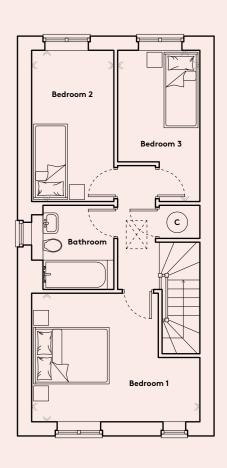
PLOTS 152, 153, 154



12

Arcadia
THREE BEDROOM
PLOTS 132*, 133, 140*, 141





GROUND FLOOR FIRST FLOOR

13



GPOSS INTERNAL AREA	70 9 sa m	763 sa f+
Bedroom 2	3.83m x 2.48m	12'7" x 8'2"
Bedroom 1	3.83m x 3.68m	12'7" x 12'1"
Living/Dining	3.83m x 4.33m	12'7" x 14'3"
Kitchen	1.80m x 3.63m	5'11" x 11'11"

† Window omitted for Plots 152 and 153. †† Window omitted for Plots 153 and 154. Floorplans are not to scale and are indicative only. Location of windows, doors, bathroom fittings, kitchen units and appliances may differ. Dimensions given are approximate and should not be used to order carpets or furniture. Wardrobe locations and sizes may differ.

GROSS INTERNAL AREA	87 4 sa m	941 sa ft
Bedroom 3	2.18m x 4.02m	7'2" x 13'3"
Bedroom 2	2.18m x 4.02m	7'2" x 13'3"
Bedroom 1	4.55m x 3.36m	14'11" x 11'0"
Living Room	4.45m x 3.97m	14'7" x 13'0"
Kitchen/Dining	2.19m x 5.69m	7'2" x 18'8"

FF | Fridge Freezer WM | Washing Machine DW | Dishwaher C | Cylinder W | Wardrobe Cup'd | Cupboard WC | Water Closet


^{*} These plots are handed to those shown. Floorplans are not to scale and are indicative only.

Location of windows, doors, bathroom fittings, kitchen units and appliances may differ.

Dimensions given are approximate and should not be used to order carpets or furniture.

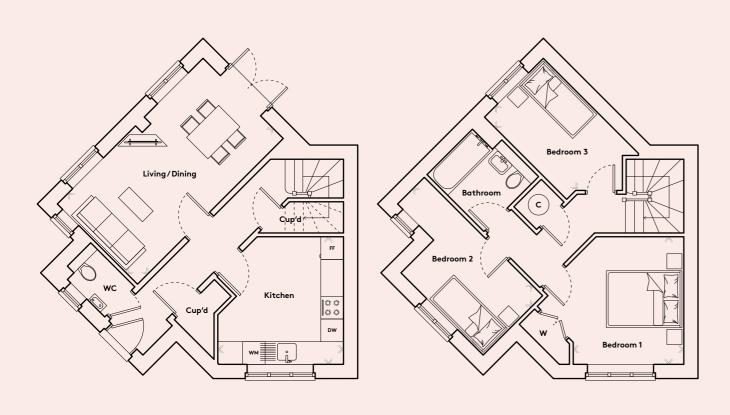
Wardrobe locations and sizes may differ.



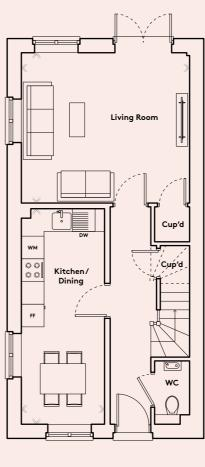


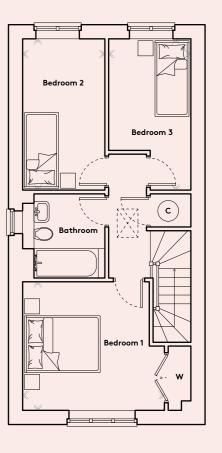
Utopia
THREE BEDROOM

PLOTS 136*, 137, 142*, 143



14





GROUND FLOOR FIRST FLOOR GROUND FLOOR FIRST FLOOR



Kitchen	3.32m x 3.34m	10'11" x 10'12"
Living/Dining	5.43m x 3.00m	17'10" x 9'10"
Bedroom 1	2.91m x 3.39m	9'7" x 11'2"
Bedroom 2	2.26m x 4.41m	7'5" x 14'6"
Bedroom 3	2.16m x 3.07m	7'1" x 10'1"
GROSS INTERNAL AREA	84.2 sg m	907 sa ft

GROSS INTERNAL AREA	87.4 sq m	941	sq ft
Bedroom 3	2.18m x 4.02m	7'2"	x 13'3"
Bedroom 2	2.18m x 4.02m	7'2"	x 13'3"
Bedroom 1	3.76m x 3.36m	12'4"	x 11'0"
Living Room	4.45m x 3.97m	14'7"	x 13'0"
Kitchen/Dining	2.19m x 5.69m	7'2"	x 18'8"

FF | Fridge Freezer WM | Washing Machine DW | Dishwaher C | Cylinder W | Wardrobe Cup'd | Cupboard WC | Water Closet

15



^{*} These plots are handed to those shown. Floorplans are not to scale and are indicative only.

Location of windows, doors, bathroom fittings, kitchen units and appliances may differ.

Dimensions given are approximate and should not be used to order carpets or furniture.

Wardrobe locations and sizes may differ.

^{*} These plots are handed to those shown. Floorplans are not to scale and are indicative only.

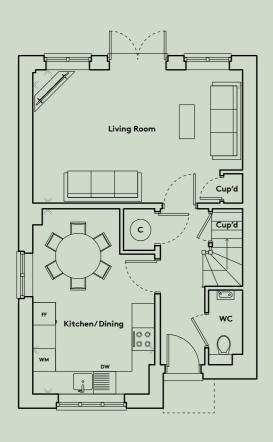
Location of windows, doors, bathroom fittings, kitchen units and appliances may differ.

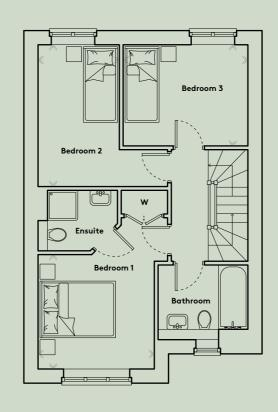
Dimensions given are approximate and should not be used to order carpets or furniture.

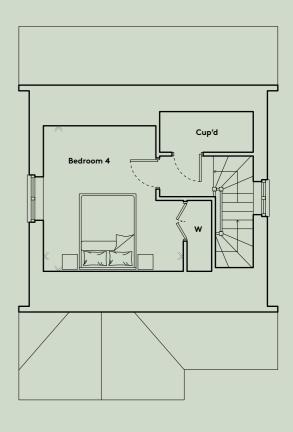
Wardrobe locations and sizes may differ.

Hare FOUR BEDROOM

PLOTS 134*,135*







GROUND FLOOR FIRST FLOOR SECOND FLOOR


Kitchen/Dining 3.20m x 4.90m 10'6" x 16'1" Living Room 5.54m x 3.53m 18'2" x 11'7" Bedroom 1 3.06m x 3.03m 10'1" x 9'11" 2.15m x 3.75m 7'1" x 12'4" Bedroom 2 10'10" x 8'9" Bedroom 3 3.29m x 2.66m Bedroom 4 3.70m x 3.82m 12'2" x 12'7" GROSS INTERNAL AREA 113.5 sq m 1221 sq ft

16

FF | Fridge Freezer WM | Washing Machine DW | Dishwaher C | Cylinder W | Wardrobe Cup'd | Cupboard WC | Water Closet

* These plots are handed to those shown.
Floorplans are not to scale and are indicative
only. Location of windows, doors, bathroom
fittings, kitchen units and appliances may
differ. Dimensions given are approximate and
should not be used to order carpets or furniture.
Wardrobe locations and sizes may differ.





SOUTHERN HOUSING

new homes

SHARED OWNERSHIP

Now that you have found your dream home you're probably asking, "Is Shared Ownership right for me?" At Southern Housing New Homes, we know that a new home is one of the biggest purchases you will ever make, and Shared Ownership helps make this a reality.

HOW DOES IT WORK?

You'll start by buying a share of your home that's between 25% and 75% of the full value, using a combination of a mortgage and a deposit. You will then pay a subsidised rent on the share you don't buy.

In the future, if your circumstances change and you'd like to, you can purchase more shares in your home, right up to 100%. As your share increases, the rent you pay decreases.

THE DETAILS

You need to consider a few details before deciding to proceed:

- Your total household income must be £80,000
 a year or less
- These houses are Leasehold with Shared Ownership, and will become Freehold once you own 100%.
- There will be a service charge to pay towards the management and maintenance of the development, which increases each year.
 See price list for more details.
- Affordability and eligibility checks apply.
 Ask your Sales Executive for more information to start making your dream a reality.

ABOUT

At Southern Housing New Homes we know how important it is to find the perfect home. Our mission is to help you do just that by providing the best quality, affordable homes, while creating communities that people love. As an organisation we're one of the largest housing providers in the UK with over 77,000 homes across London, the South East, the Isle of Wight and the Midlands, giving over 167,000 people somewhere to call their own.

Within our Southern Housing New Homes team, we provide homes to suit families of all sizes, through Shared Ownership, London Living Rent and Open Market Sale. Read more about who we are and what we do as a housing association at shnewhomes.co.uk

GIVE US A CALL: 0300 555 2171
VISIT OUR WEBSITE: SHNEWHOMES.CO.UK/HOLMHURST

Disclaimer: All floor plans in this brochure are for general guidance only. Measurements are from plans and 'as built' dimensions may vary slightly. Any dimensions shown are not intended to be used for carpet sizes, appliances, spaces or items of furniture. These particulars do not constitute any part of an offer or contract. Southern Housing New Homes has taken all reasonable care in the preparation of the information given in this brochure. However, this information is subject to change and has been prepared solely for the purpose of providing general guidance. Therefore, Southern Housing New Homes does not warrant the accuracy or completeness of this information. Particulars are given for illustrative purposes only. Southern Housing New Homes undertakes continuous product development and any information given relating to our products may vary from time to time. As a result, information on such products is given for general guidance only and does not constitute any form of warranty or contract on our part. The information and particulars set out within this brochure do not constitute, nor constitute part of, a formal offer, invitation or contract (whether from Southern Housing New Homes or any of its related subsidiaries or affiliates) to acquire the relevant property. For the reasons mentioned above, no information contained in this brochure is to be relied upon. In particular all plans, perspectives, descriptions, dimensions and measurements are approximate and provided for guidance only. Such information is given without responsibility on the part of Southern Housing New Homes. Southern Housing New Homes supports the development of mixed tenure developments and is proud to provide homes for Affordable Rent and Shared Ownership at Holmhurst Gardens. We may change the tenure of some homes subject to demand. Information correct at time of print: December 2024.



